# 2018 BLM SAFECOM SUMMARY

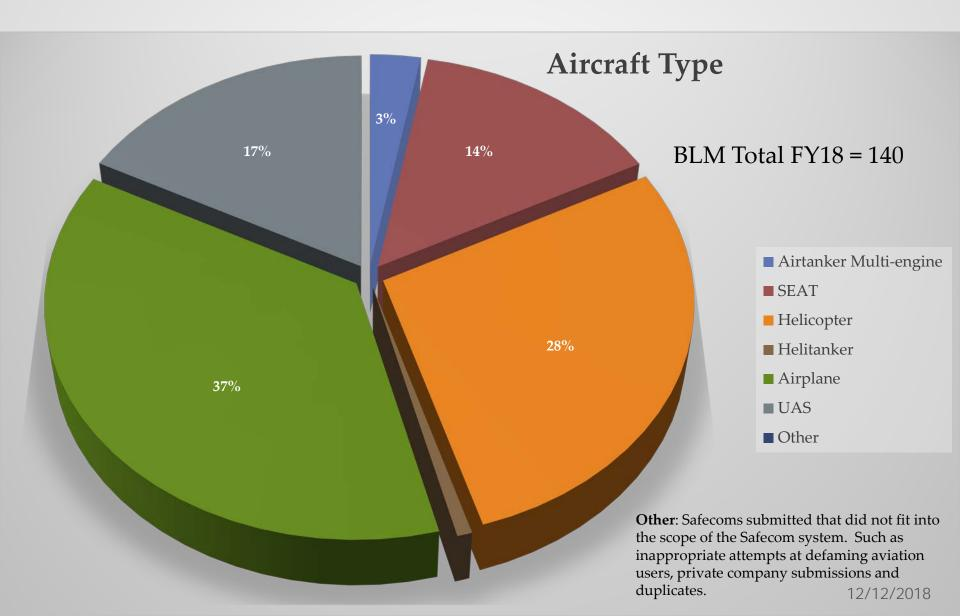


Kirk Rothwell National Aviation Safety & Training Advisor



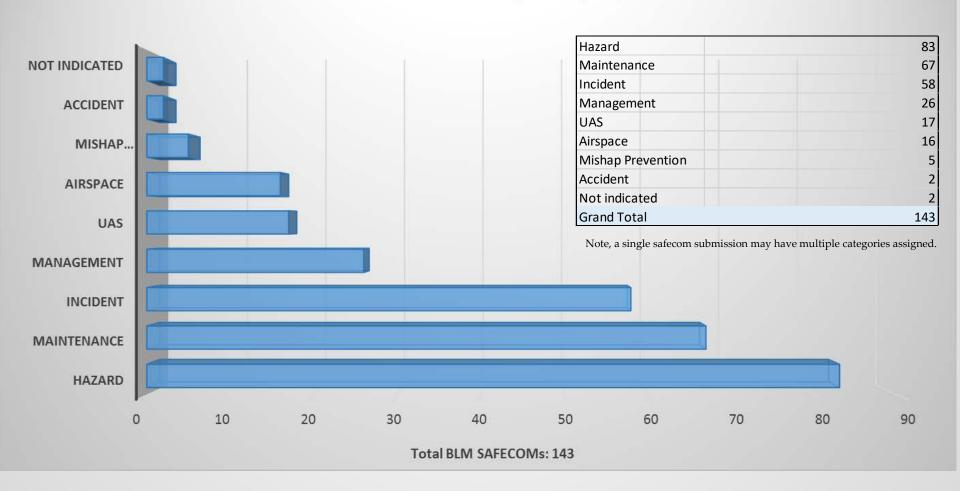


#### 2018 BLM Safecoms



## 2018 BLM Safecom by Category





#### 2018 BLM Safecoms

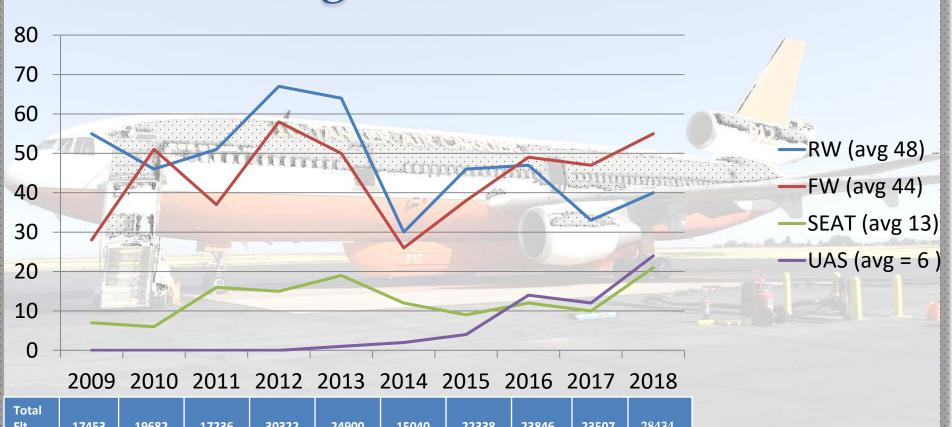
2018		Туре	2017	
# Submitted	%	# Submitted		%
4	3	Airtanker (multi-engine)	8	7
21	15	SEAT	11	10
39	28	Helicopter	32	30
1	1	Helitanker	1	1
51	37	Airplane	39	37
24 17		UAS	12	11
0	0	N/A	4	3
Total 140		~30%	107	

# 2018 BLM Safecoms by State



\* NAO includes Smkj and ASM aircraft

# Safecom Annual Submission Average with Flight Time Correlation



Total Flt Hrs.	17453	19682	17236	30322	24900	15040	22338	23846	23507	28434
RW	6589	8831	6227	12285	6724	5974	4852	8856	8892	8866
FW	7432	8527	8643	12169	13602	6474	12646	14624	6747	14778
SEAT	1817	1493	2366	5868	4574	2592	4439	1927	7868	4175
UAS	0	0	0	0	0	UNK	69	62	435	615

12/12/2018

## 2018 BLM Safecom Submission Rate

Aircraft Type	2018 Flt Hours	•	Total Safecom Submissions	Per flight hour
Rotor Wing	8866		<b>40</b> (11 other agency)	1/222
Fixed Wing	14,778		55	1/269
SEAT	4175		<b>21</b> (24 other agency)	1/199
UAS	615		<b>24</b> (29 other agency)	1/26
Total All	28,434		<b>139</b> (921 all)	1/205

\*Safecoms submitted during BLM Operational Control only\*

Does not reflect submissions by BLM aviation while under other bureau or agency operational control.