2019 BLM SAFECOM SUMMARY

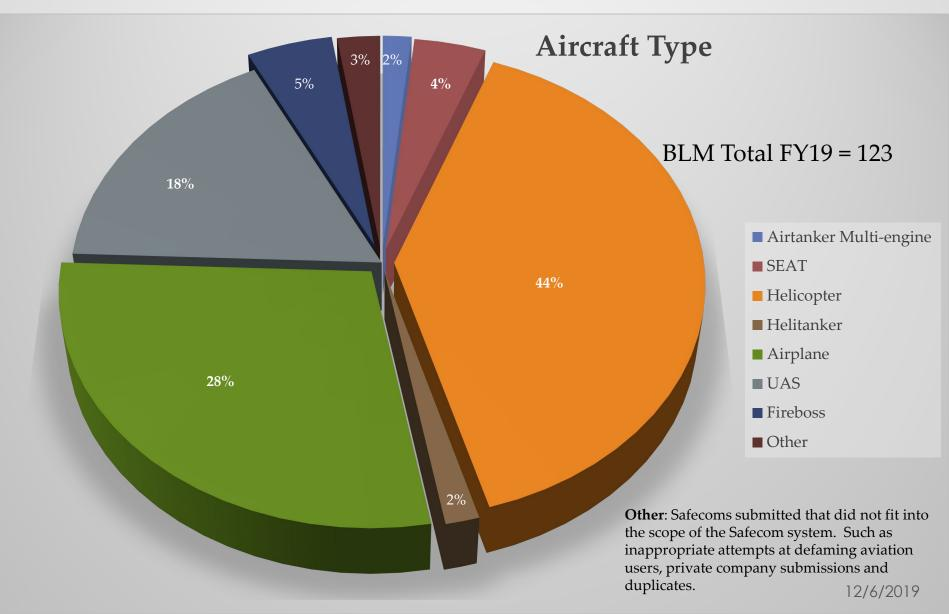


Kirk Rothwell National Aviation Safety & Training Advisor

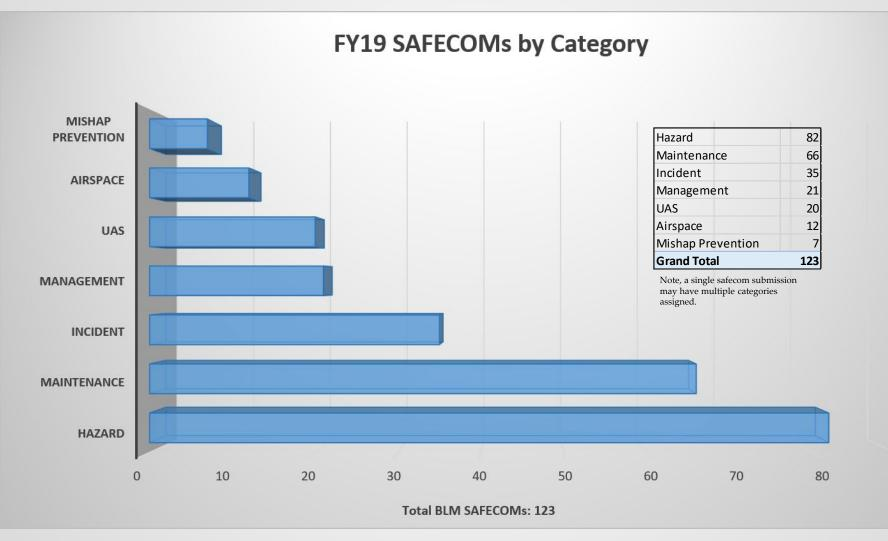




2019 BLM Safecoms



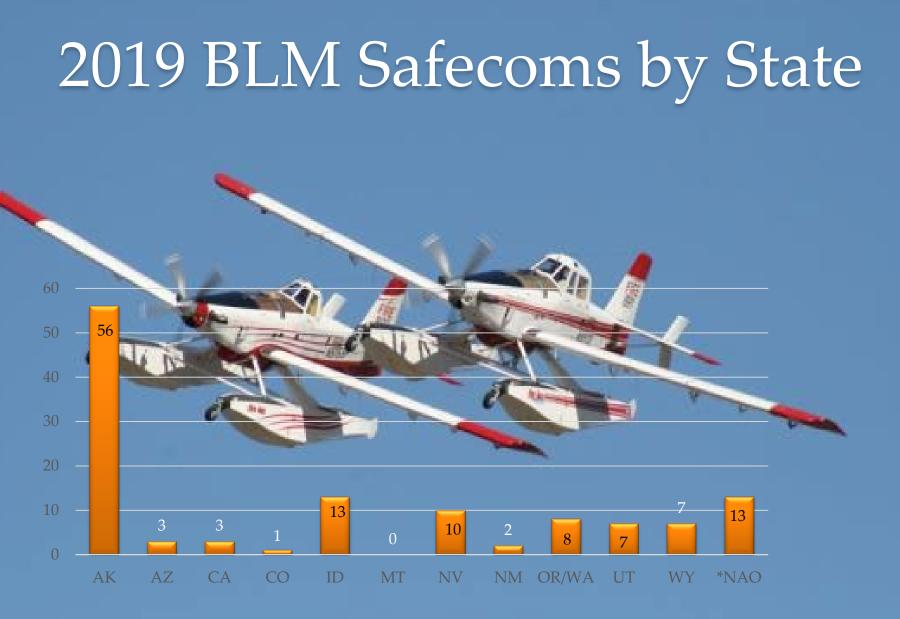
2019 BLM Safecoms by Category



90

2019 BLM Safecoms

2019			Туре	2018		
# Su	bmitted	%		# Submitted	%	
	2	2	Airtanker (multi-engine)	4	3	
	21 18		UAS	24	17	
49		40	Helicopter	39	28	
2		2	Helitanker	1	1	
35		28	Airplane	51	36	
5		4	SEAT	20	14	
6		5	Fireboss	1	1	
Total	Total 123		~ 12% 📕	140		

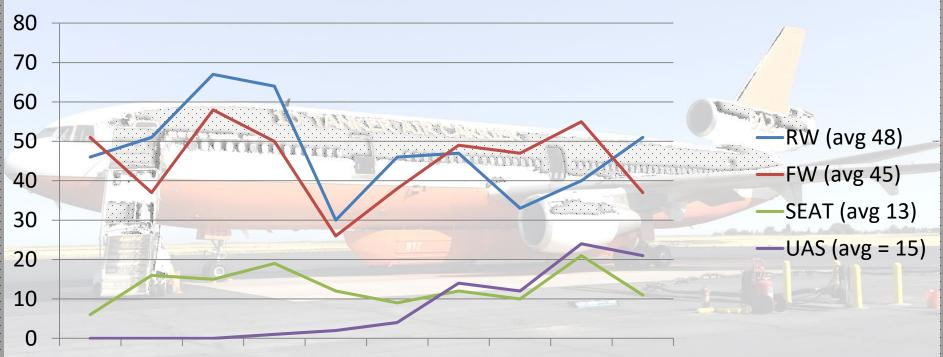


Safecom

* NAO includes Smkj and ASM aircraft

12/6/2019

Safecom Annual Submission Average with Flight Time Correlation



2010 2011 2012 2013 2014 2015 2016 2017 2018 2019

Total Flt Hrs.	19682	17236	30322	24900	15040	22338	23846	23507	28434	24669
RW	8831	6227	12285	6724	5974	4852	8856	8892	8866	8234
FW	8527	8643	12169	13602	6474	12646	14624	6747	14778	13304
SEAT	1493	2366	5868	4574	2592	4439	1927	7868	4175	3131
UAS	0	0	0	0	UNK	69	62	435	615	718

12/6/2019

2019 BLM Safecom Submission Rate

Aircraft Type	2019 Flt Hours	•	Total Safecom Submissions	Per flight hour
Rotor Wing	8234		51 (7 other agency)	1/161
Fixed Wing	13,304		37 (3 other agency)	1/360
SEAT/FB	3131		11 (10 other agency)	1/285
UAS	718		21 (41 other agency)	1/34
Total All	25,386		123	1/206

Safecoms submitted during BLM Operational Control only

Does not reflect submissions by BLM aviation while under other bureau or agency operational control, noted in (parenthesis).